

Liebert®

ITA2[™] UPS 5-20kVA Compact, Efficient & Robust UPS For Critical Applications





Vertiv, formerly Emerson Network Power, designs, builds, and services mission critical technologies that enable vital applications for data centers, communication networks, and commercial & industrial environments.

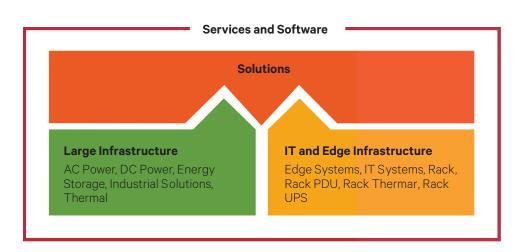
We support today's growing mobile and cloud computing markets with our portfolio of power, thermal and infrastructure management products, software and solutions, all complemented by our extensive global service network.

We help strengthen the world's most vital applications by bringing together global reach and local knowledge, and our decades-long heritage, including brands like Chloride, Liebert, NetSure, Avocent and Geist.

ARCHITECTS OF CONTINUITY™

As industry experts and Architects of Continuity, we collaborate with our customers to envision and build future-ready infrastructures.

We help our customer meet the worlds demand for data.



Avocent®

IT Management

Our industry-leading software gives customers an integrated view of operations across IT and facilities resources, enabling better decisions that save time and money

Chloride®

Industrial Power

Our global industrial power solutions meet the most demanding technical specifications and provide safe, reliable power- no matter the challenge

Liebert®

AC Power and Thermal

Our global power and thermal management solutions are some of the world's most efficient and reliable power and cooling technologies

NetSureTM

DC Power

Our global intelligently engineered DC power systems deliver high availability, energy efficiency and scalability for converged networks



In today's dynamic world, it is not enough for enterprises to have basic power protection. With digital trends constantly emerging and transforming the way you do business, business continuity is all the more vital. You simply cannot afford downtime in your critical system or waste time recovering these systems after a disruption. What you need is a robust, high-speed, reliable UPS system, which offers perennial, round-the-clock protection to diverse application needs.

Liebert® ITA2™5-20kVA



5-10kVA

Our Solution

The Liebert® ITA2 $^{\text{TM}}$ is a fully-digital, highly reliable, double-conversion UPS solution that delivers clean and consistent power. This highly efficient solution is ideal for various deployments, whether it's IT racks, network closets, automation control systems, and precision instruments to small-sized control rooms among other edge applications.

- Cutting –edge design enables seamless integration into various ecosystems
- Tailored for global deployment in a low carbon, compact footprint

The ultimate level of engineering and dynamics that have gone beyond the development of this next-generation, innovative product facilitate top-notch availability and excellent performance at a low cost of ownership, giving you ultimate peace of mind.



16-20kVA

Application Areas

- Edge Networks
- Data Centers
- Automation industries
- Server Farms
- Workstations
- Telecom
- Marine¹

Liebert® ITA2™

Robust power protection solution in a compact package





















Liebert ITA2[™] 5-20kVA

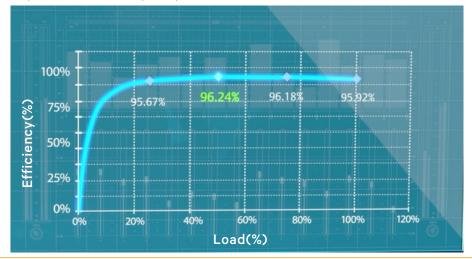


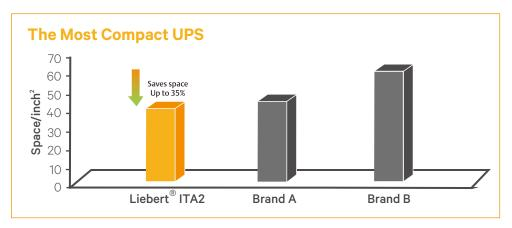
Key Features

- Robust structure with cuttingedge channelized airflow design
- Wide input voltage range, making it immune to grid interference
- Programmable output outlets/ terminals with cascade protection to protect key devices during heavy load
- Integrated Ethernet port with HTTP protocol compatibility & streamlined remote monitoring
- Easy to install, repair, and maintain
- Compliance with seismic conduction & vehicle carrying test
- Gravity sense LCD Display
- Turnkey Dust-resistant design with ability to operate under high ambient temperature of up to 50°C

The Most Efficient UPS

Liebert® ITA2TM offers best-in-class efficiency of up to 96.3% over a wide range of load conditions, resulting in significant OPEX cost savings. ITA2TM's integrated Smart Sleep technology in ECO mode provides a superlative efficiency of up to 99%.









Available in different wattage variations, Liebert[®] ITA2[™] is ideal in edge of networks, light industrial applications and data centers, blending easily into any virtualized environment and providing comprehensive power protection at lower operating costs.

Reliability in a Compact Footprint:

- Fully-digital control with high output voltage precision.
- Manages all the nine power problems including sagging, spikes, and fluctuations.
- Built-in Ethernet port includes compatibility with intelligent cards (SIC card, RDU_SIC cards, etc.,) with browser support.
- Built-in-power charger for fast charging reduces battery charging time.
- Prolonged backup time through cascaded connection.
- Quality-tested for 1000 hours for extreme durability and extreme tolerance even in stringent condition

High Availability

Early Warning of UPS System Status:

Multiple audible and visual alarms immediately alert you to critical issues.

Periodic Battery Testing

Provides automatic and manual self-diagnostic battery testing for peace of mind.

Power-Factor Correction

Prevents noise, harmonics, and distortion from being passed on to connected loads or from being fed back to the utility.

Lightning and Surge Protection

The transient voltage surge suppression circuitry inside the Liebert® ITA2 $^{\text{TM}}$ provides additional protection for the connected equipment.

Wide Input Voltage Window

Prolongs battery life by allowing the UPS to maximize the use of utility power before transferring to the battery when the input voltage exceeds the specified limits.

POD-Optional Accessories

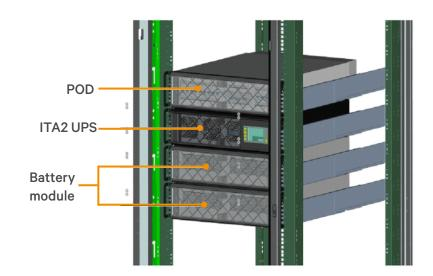
When your critical system can not afford any power loss without power, even for scheduled UPS maintenance, the Liebert POD Maintenance Bypass and Output Distribution Unit ensures continuous uptime.

It allows you to manually transfer connected equipment to utility power via a maintenance bypass switch, permitting scheduled service or UPS replacement without the need to shut down connected equipment.

Features include:

- 2U height minimizes rack space requirements
- Easy plug-and-play installation

Isometric view of Liebert ITA2 UPS installed in a rack-mounted alignment along with POD and Battery modules



Battery Backup Table

Model	Model Number	Backup Time											
-wodei		5kVA	4.5kVA	4kVA	3.5kVA	3kVA	2.5kVA	2kVA	1.5kVA	1kVA	0.5kVA		
	1	6.8	7.8	9.2	11.2	13.9	17.9	24.3	35.6	58.0	122.4		
	2	18.0	20.9	24.6	29.7	36.5	46.0	59.7	81.7	126.4	278.8		
5kVA	3	31.9	36.6	42.6	50.2	60.2	74.1	94.5	128.3	207.0	435.7		
SKVA	4	46.3	52.6	60.3	70.2	83.5	102.2	130.3	182.7	287.6	592.5		
	5	60.4	68.1	77.8	90.3	107.0	131.4	171.6	237.1	368.2	749.3		
	6	74.4	83.7	95.4	110.4	131.5	164.6	212.9	291.5	448.8	906.1		
Model	Model	Backup Time											
	Number	6kVA	5.4kVA	4.8kVA	4.2kVA	3.6kVA	3kVA	2.4kVA	1.8kVA	1.2kVA	0.6kVA		
	1	5.1	6.1	7.1	8.6	10.8	13.9	19.0	28.0	46.9	101.0		
	2	14.0	16.1	19.1	23.0	28.6	36.5	48.4	67.0	103.9	228.2		
6kVA	3	24.7	28.7	33.6	40.0	48.5	60.2	77.6	105.6	167.6	359.7		
OKVA	4	36.7	42.0	48.7	57.0	68.0	83.5	106.9	147.8	235.1	491.2		
	5	48.8	55.3	63.3	73.6	87.5	107.0	138.3	193.5	302.6	622.8		
	6	60.5	68.2	77.9	90.4	107.1	131.5	172.9	239.1	370.1	754.3		
Model	Model					Backu	p Time						
Model	Number	10kVA	9kVA	8kVA	7kVA	6kVA	5kVA	4kVA	3kVA	2kVA	1kVA		
	2	4.8	5.5	7.4	10.2	14.0	18.0	24.6	36.5	59.7	126.4		
	3	8.8	10.2	13.6	18.5	24.7	31.9	42.6	60.2	94.5	207.0		
10kVA	4	13.7	15.9	21.1	28.4	36.7	46.3	60.3	83.5	130.3	287.6		
101071	5	19.4	22.4	29.7	39.3	48.8	60.4	77.8	107.0	171.6	368.2		
	6	25.8	29.6	38.6	50.6	60.5	74.4	95.4	131.5	212.9	448.8		
Model	Model					Backu	p Time						
	Number	16kVA	14.4kVA	12.8kVA	11.2kVA	9.6kVA	8kVA	6.4kVA	4.8kVA	3.2kVA	1.6kVA		
	4	9.5	11.0	13.0	15.6	19.4	24.8	33.8	48.7	77.7	169.6		
	6	16.8	19.6	23.1	27.8	34.0	42.9	56.2	77.9	121.7	271.9		
16kVA	8	25.3	29.3	34.4	40.8	49.2	60.7	78.1	107.3	173.2	374.1		
	10	34.4	39.5	45.9	53.8	63.9	78.4	100.3	138.9	225.2	476.3		
	12	43.6	49.7	57.2	66.5	78.7	96.1	122.4	173.7	277.2	578.6		
Model	Model					Backu	p Time						
	Number	20kVA	18kVA	16kVA	14kVA	12kVA	10kVA	8kVA	6kVA	4kVA	2kVA		
	4	6.9	8.0	9.5	11.5	14.3	18.3	24.8	36.7	60.3	130.3		
	6	12.3	14.3	16.8	20.4	25.3	32.3	42.9	60.5	95.4	212.9		
20kVA	8	18.5	21.5	25.3	30.5	37.5	46.8	60.7	84.0	131.8	295.5		
	10	25.3	29.3	34.4	41.0	49.7	61.1	78.4	107.6	173.4	378.1		
	12	32.6	37.5	43.6	51.4	61.6	75.2	96.1	132.3	215.1	460.7		



Technical Specifications

Nominal Ratings(kVA)	5	6	10	16	20	
Standard/Long Backup Model	ITA-05k00AL1102P00/ ITA-05k00AE1102P00	ITA-06k00AL1102P00/ ITA-06k00AE1102P00	ITA-10k00ALA102P00/ ITA-10k00AEA102P00	ITA-16k00AL3A02P00/ ITA-16k00AE3A02P00	ITA-20k00AL3A02P00 ITA-20k00AE3A02P0	
nput parameters						
Nominal input voltage(V)	220/230/ 1-Phase		220/230/240VAC 1-Phase, 2Wire 380/400/415VAC 3-Phase,4Wire	380/400/415VA	C 3-Phase,4Wire	
nput voltage range(V)		176-288VAC at full lo	oad; 100-176VAC at linear derating;	100VAC at half load		
Nominal input frequency(Hz)			50/60			
nput frequency range(Hz)			40-70			
nput power factor(kW/kVA)*			0.99			
Current THD at full linear load(THDi%)*			<5			
Battery						
DC Bus Voltage	140-24	OVDC	140-240VDC	288-480VDC		
Battery Charger max. power (A)	= 5A (Long ba	ck-up model)	= 8A (Long back-up model)	= 13A (Long back-up model)		
	= 2A (Stand	ard model)	= 4A (Standard model)	= 5A (Stand	dard model)	
Battery Option			BCI0020K01 (built-in battery mod pinet Dimensions in rack arranger			
Dutput				220/220/2/ 0	/AC (1 Dhaga)	
Iominal output voltage (V)		220/230/240 (1-	phase)		VAC (1-Phase), VAC (3-Phase)	
lominal output frequency (Hz)			50/60			
ated power factor(kW/kVA)			Unity			
oltage harmonic distortion(%)		<2% fc	or Linear loads & <5% for Non-linear	loads		
Overload capacity		At 25°C: 105°	% ~ 125%, 5min; 125% ~ 150%, 1min; 1	50%, 200ms		
Crestfactor			3:1			
Efficiency						
Online mode efficiency	Up to 9	95.5%	Up to 95.8%	Up to	96.2%	
ECO mode efficiency			Up to 99%			
Dimensions and weight						
Dimensions (W x D x H) in mm Rack Mounted Arrangement	430x45	50x85	430x560x85	430x5	70x130	
Veight(kg)	1	1	15	2	23	
General						
losie at 1 m(dBA)		=55		=	 58	
Operating temperature(°C)			0 ~ 50*			
Relative humidity (%RH)			5 ~ 95, non-condensing			
Altitude(m)			=3000m			
General and safety equirements for UPS			IEC/EN 62040-1			
MC requirements for UPS			IEC/EN 62040-2			
JPS classification according to			VFI-SS-111			



Vertiv.com | Asia-Pacific

© 2019 Vertiv Group Corp. All rights reserved. Vertiv[™] and the Vertiv logo are trademarks or registered marks of Vertiv Group Corp. All other names and logos referred to are trade names, trademarks or registered trademarks of their respective owners. While every precaution has been taken to ensure accuracy and completeness herein, Vertiv Group Corp. assumes no responsibility, and disclaims all liability, for damages resulting from use of this information or for any errors or omissions. Specifications are subject to change without notice.